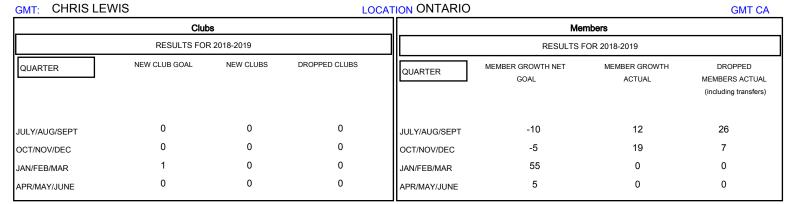
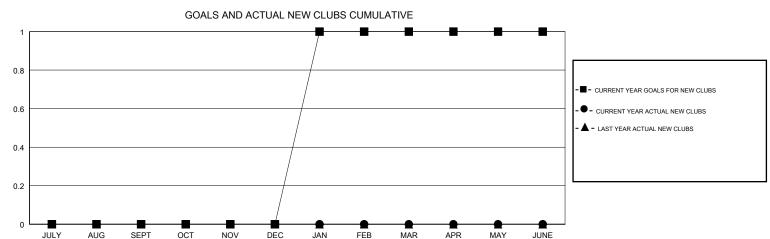


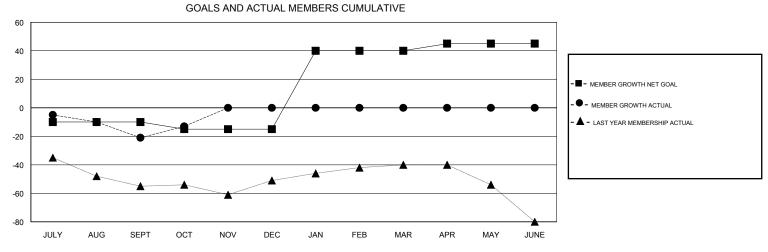
MONTHLY MEMBERSHIP PROGRESS REPORT

District A 4

Results as of: 10/31/2018







| DROPPED CLUBS: 0 | | 12 CLUBS OF 63 ADDED 1 OR MORE NEW MEMBERS | GENDER DISTRIBUTION MALE 1,086 (75.68%) FEMALE 349 (24.32%) | |
|------------------|----|---|---|-----|
| DROPPED MEMBERS | | | Women Percentage Fiscal Year Goal: 25% | |
| DECEASED | 7 | CLICK HERE FOR CUMULATIVE MEMBERSHIP DATA | TOTAL FAMILY UNIT MEMBERS | 224 |
| CLUB CANCELLED | 0 | | FAMILY MEMBERS PAYING HALF 11 | |
| OTHER | 26 | | | |
| TOTAL | 33 | | | |